

Getting Started A guide to exam administration

Cambridge Exams Cycle2
Your online tools14
Key dates and activities16
Key resources and support18
Cambridge Guide to Making Entries20
Online training22
A–Z of terms23

Welcome

Welcome to Cambridge International Education. We are delighted that you and your school are now part of the Cambridge community.

Exams officers play a key part in the continuing success of schools around the world that take Cambridge tests and exams. We work very closely with exams officers and build strong relationships with them. Without you it would be impossible to successfully run and administer our exams.

We provide detailed information on all aspects of the Cambridge exams officer role and deliver all the support you need at each stage of the process. You will have access to digital guides and booklets, including the **Cambridge Handbook**, which details our regulations and our exams' administrative processes. You will also find more information online at www.cambridgeinternational.org/examsofficersguide

This guide:

- gives you an overview of the exams cycle and your responsibilities as a Cambridge exams officer
- helps you get started with running Cambridge exams
- tells you where to find more information and support.

We hope you find the guide useful and we look forward to working with you.

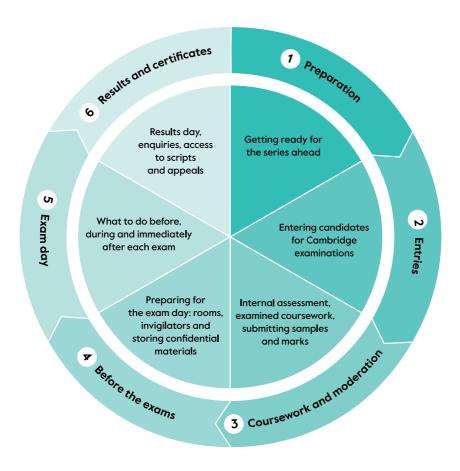
Online training for exams officers



Access our online training course 'Getting to know the Cambridge Exams Cycle' to understand more about running Cambridge exams. See page 22 for more details.

Cambridge Exams Cycle overview

Many different activities need to take place to successfully deliver an exam. To help exams officers manage their workload, we group the different tasks and activities you may need to carry out into six different phases. We call this the 'Cambridge Exams Cycle'.



We run a number of exam series each year so many of our exams officers are administering several series at the same time.

The Cambridge Exams Cycle includes every stage of the exam administration process, from the preparation that takes place before the series starts to giving your candidates their certificates.

All our support for exams officers is structured around the exams cycle, so at a glance you can see which phase of the cycle an activity or task relates to – helping you prioritise and manage your workload.

The cycle has six phases:

- 1. Preparation
- 2. Entries
- 3. Coursework and moderation
- 4. Before the exams
- 5. Exam day
- 6. Results and certificates

Key to icons

To make it easier for you to find the information you need we have developed a set of icons. You will see them throughout our emails and guidance documents. They will help you get to the information you need quickly.

Administrative forms



Associates



Checkpoint



Direct



Extra guidance



Important dates



Important information



Regulations

1. Preparation



Prepare for the exam series ahead by:

- understanding the key dates and activities
- drafting your exams timetable
- working with teachers to identify candidates who may need extra support during their exams.

Key dates and activities

The **Cambridge Handbook** contains an overview of the main activities and tasks for each exam series. Monthly calendars showing all your key dates and activities are also available from **www.cambridgeinternational.org/examsofficersguide**

See also pages 16–17 for a sample overview of key dates and activities for an exam series. This will give you an idea of the activities you need to manage each series.

Preparing your exam timetable

We publish the final timetable for each exam series on our website at least six months before the exams. We allocate all exam centres to one of six administrative zones. Some of our documents, including the final timetable, are specific to the administrative zone.

Find out your centre's administrative zone in the 'Exams administration' section of our website. Take the time to study the Cambridge timetable so you can create exam timetables for your centre. This will help you think about:

- the number of exams you will manage over the series
- the number of rooms you need to reserve
- the number of invigilators you need
- seating plans for each exam
- communicating your centre exam timetables to candidates and teachers.

Your exam timetables should show whether the exams will be in the morning or afternoon sessions. To help maintain the security of our question papers, we give you a Key Time (one for morning sessions and one for afternoon sessions).

UK only

Key Times for UK centres

The Key Times for UK centres work with the JCQ start times, except in specific situations. For more information see section 1.2.2 of the Cambridge Handbook.

1. Preparation continued

We have further enhanced our security measures by introducing an evening session and Key Time for centres in administrative zones 4 and 5.

You need to know your Key Times to work out your exams timetables. Candidates taking timetabled exams must either be in the exam or under Full Centre Supervision at the Key Times. To find out your Key Times:

- go to www.cambridgeinternational.org/keytime
- select your country from the drop-down list.

Your Key Times are shown in local time and then below in GMT/UTC. If your country observes Daylight Saving Time (DST) this information is also shown.

Full Centre Supervision is a specific type of supervision for candidates. It means that they must be supervised by teachers or invigilators and that they cannot communicate with anyone not doing the exam, or have access to any form of **external communication**, for example, a mobile phone, laptop or computer with or without access to the internet.

For more information about using Key Times and carrying out Full Centre Supervision, see the **Cambridge Handbook**.

Access arrangements

Access arrangements are pre-exam arrangements made on behalf of a candidate with particular needs, for example, the use of a scribe, modified papers or extra time. There are two different groups of access arrangements, each with their own application form and set of deadlines.

Group 1. Access arrangements: you must apply for these and keep a record of evidence of need.

Group 2. Modified papers: before you apply, you must have submitted a final entry for the relevant candidate, syllabus and component.

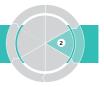
Read section 1 of the **Cambridge Handbook** to understand each type of access arrangement and the application process for each one.



Access arrangements for UK centres

You must tell us about any access arrangements you plan to use by sending us *Preparation – Form 1.* You can still use your JCQ outcome letter as part of this evidence. Although some of our access arrangements may not be included on your JCQ outcome letter, we can use the additional information you submitted on JCQ's Form 8 to help us make our decision. For this reason, we recommend that you provide us with both your JCQ outcome letter and JCQ Form 8 when we ask for evidence.

2. Entries



The process of letting us know which exams each candidate will be taking is known as 'making entries'.

Estimating entries

At least six months before each series, we will ask for your estimated entries for exams that take place before the main series starts. This helps us work out the number of question papers, pre-release materials and exam materials you will need for these exams. We do not charge a fee for estimated entries.

Working out your entries

It takes some time to gather all the information you need to make your entries. Work closely with subject teachers and heads of department to make sure you enter the right candidates for the right combination of components for a syllabus.

- Start working out your entries at least two months before the deadline by referring to the Cambridge Guide to Making Entries. See pages 20–21 for help using the guide.
- Set and publish your internal deadlines well before ours so you have enough time to collect and submit all your entries.
- Display entry reminder posters to highlight your internal deadlines to teachers.
- Give your teachers a template for their entry information along with an example of how to fill it in.
- Double-check your entries with candidates and teachers before you submit them.



A2C

If you work in a UK centre you can submit entries using A2C. Find the basedata compatible with your MIS package in the 'Support Materials' section of Direct.

2. Entries continued

Making final entries

Submit your entries at least two weeks before the closing date so you have time to check them and submit any amendments before the deadline, avoiding any late entry fees.

You need to submit your entries through Direct. Our quick and easy online entries system is available at https://direct.cie.org.uk

Direct is password protected. After we have registered your centre we send you login details by email. Keep these details secure. If you forget your password please email info@cambridgeinternational.org

Confirming entries

If you submit your entries using Direct you can download statements of entry at any point to confirm the status of your entries. A statement of entry is a document produced for each candidate showing their details and entry options.

Ask candidates to check that their personal and entry information is correct on their statements of entry. You may have to process a number of amendments or entry withdrawals once you, and others, have checked all the statements of entry.

Amendments and late entries

If you submit any entries or entry amendments after the final entries deadline, we will charge your school late entry fees. Details of late entry fees are shown in the fees list, which is available in the 'My Messages' section of Direct.

Entries for group awards

Cambridge ICE and the Cambridge AICE Diploma are 'group awards' which require the candidate to study specific subjects. If you want to enter candidates for a group award, the entry procedures are slightly different. Read the relevant sections of the Cambridge Guide to Making Entries before you make your entries.

3. Coursework and moderation



This phase of the cycle is all about components that are assessed in the centre and then moderated by us. Examples of such components include: coursework, projects, field work, art work, speaking tests and assessed practical work. You are likely to be involved when it comes to submitting internally assessed marks and samples of work to us for moderation.

Submitting marks

You need to send us marks for all your candidates that are entered for internally assessed components by the deadlines in the samples database on our website at www.cambridgeinternational.org/samples

You will submit marks and work for most syllabuses using our Submit for Assessment service. Some marks are submitted on Direct and the work is sent to us as hard copy. You must check the submission criteria for all syllabuses with moderated components in the samples database (www.cambridgeinternational.org/samples). Read section 3 of the Cambridge Handbook for instructions.

Selecting samples

We need to moderate work that is internally marked by teachers in your centre to check that candidates across all our centres have been assessed against the same standards. You will need to submit samples of work for moderation. The samples database (www.cambridgeinternational.org/samples) sets out the deadlines and criteria for submitting marks and work for internally assessed components. If you are submitting marks on Submit for Assessment, the system automatically generates an email telling you which work samples to upload. Otherwise, you must select samples following the criteria in the samples database.

Sending samples

Make sure samples you are sending are packed appropriately and sent to us, with the necessary forms, before the deadline. The forms you need to complete and return with the samples are in the samples database at www.cambridgeinternational.org/samples

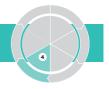
More information is in the Cambridge Handbook.

Returning samples

Please tell us if you would like us to return moderated work. If you do not want us to return the work, you do not need to do anything. We do not charge for this, except for Art & Design.

Send us Coursework and Moderation – Form 6, available from our website and the samples database. You must send us the form with your sample by the deadline on the samples database.

4. Before the exams



If you complete all the activities and tasks in this phase you will reduce the number of issues you may have to deal with during live exams.

Pre-exam despatches

So that you have all the materials you need to administer Cambridge exams we will send you a number of pre-exam despatches:

- Cambridge pre-exam despatch: Exam stationery, key administrative documents, despatch labels and script packets.
- Cambridge bar-coded labels despatch: Bar-coded labels identify the contents of each script packet you send back.
- Cambridge question paper despatch: Confidential question papers and supporting materials.

Do not worry if you do not receive materials for any late or amended entries in the main despatches; they will arrive at a later date. You can find out more about your pre-exam despatches in the **Cambridge Handbook**, including what to do if a despatch does not arrive or if you are missing any items.

For some centres, we will send your pre-exam despatch (your administrative materials) together with your question papers. If this affects you, we will email you more detailed information.

Storing confidential materials

Before the exams start we will send you question papers and other confidential materials. Do not open the packets. You must store them in a secure place at all times. Instructions on handling and storing question papers are in the **Cambridge Handbook**. Read them carefully; the security of question papers is vitally important. Our videos provide further guidance at **www.cambridgeinternational.org/beforetheexams**

Preparing the exam room

To give all candidates the same experience, each exam room needs to be set up in exactly the same way. Maximising the distance between candidates' desks is essential to help prevent malpractice in an exam.

- The minimum distance between the centre of one candidate's chair to the centre of another must be 1.25 metres in all directions.
- No helpful display material must be visible.
- There must be a clock that all candidates can see.
- Our Notice to Candidates and Candidate Warning poster must be displayed inside and outside the exam rooms.

- There must be appropriate heating, lighting and ventilation.
- Noise levels outside the exam rooms must be kept to a minimum.
- The centre number and start and finish time must be displayed so all candidates can see them.

4. Before the exams continued

You must produce a seating plan before each exam. It must show the position of each table and chair, and where each candidate will sit. It must also show the position of the invigilator's desk and the direction the candidates will face.

Make sure you are aware of our regulations and have read and understood the Cambridge Handbook.

Training invigilators

You are responsible for training your invigilators. You need to make sure that they:

- understand what is expected of them
- know the regulations for conducting Cambridge exams
- feel confident and supported so they can invigilate all your exams effectively.

Conduct a training session for your invigilators before the exam series, even if they are experienced. We have produced a simple PowerPoint presentation and training notes that you can adapt to train your invigilators or read to refresh your own memory. You can download these resources at www.cambridgeinternational.org/beforetheexams





Forecast grades

We ask you to submit forecast grades for all of your candidates. A forecast grade is the grade the teacher expects each candidate to achieve for each syllabus they are entered for. We use forecast grades to help us:

- set syllabus grade thresholds
- make a post-exam adjustment to a candidate's mark to make allowances for any adverse circumstances, for example illness, bereavement or temporary injury.

You must submit forecast grades through Direct. Read section 4 of the Cambridge Handbook for instructions.

5. Exam day



Your hard work and preparation in the previous phases will help make sure your exams run smoothly.

Running exams

Before each exam check that you and your invigilators are ready.

- Is the exam room set up correctly?
- Do you have the right question papers and candidate materials?
- Have you printed out sections 4 and 5, and the Key Times and Full Centre Supervision section from the Cambridge Handbook, and placed them in the exam room(s)?
- Do you have the right attendance register?
- Do you have the right number of invigilators?
- Do you have a tested method of calling for assistance?

- Do your candidates know where they need to be and when?
- Do you have any private candidates?
 You must make sure you have checked their photo ID.
- Do you know what to do when:
 - candidates enter the room?
 - candidates are seated?
 - a candidate asks a question during the exam?
 - the exam finishes?

Meet regularly with your invigilators to talk through any issues and to check they are recording any incidents. Read section 5 of the **Cambridge Handbook** to make sure you feel confident about running Cambridge exams in your centre.

Malpractice

You are responsible for reporting any cases of suspected malpractice to your Head of Centre. Your Head of Centre must immediately report all cases of suspected malpractice to us using the correct form. See section 5 of the Cambridge Handbook for more details. Download the forms from www.cambridgeinternational.org/forms

Inspections

We inspect centres regularly to quality assure the delivery and conduct of our exams. The inspections are unannounced and usually, but not always, take place when the exams are being held. Cambridge inspectors look at your arrangements for the security of exam material and for conducting exams.

Inspections should be a positive experience as our inspectors are there to help you get things right. If they spot something that does not comply with Cambridge regulations they will explain why and will help you identify what you need to do to meet the regulations next time.

5. Exam day continued

Special consideration

Special consideration is a change we make to a candidate's mark after an exam. You may apply for it when something unexpected happens to the candidate – for example: illness, bereavement, temporary injury to the candidate, or disruption to an exam. Apply for special consideration online through Direct.

Simply go to https://direct.cie.org.uk, log in using your normal login details and navigate to the 'Special consideration' area. You can submit applications for:

- candidates who are present but disadvantaged
- absent candidates
- coursework-related special consideration.

Packing scripts

Specific instructions for packing your scripts are in the **Cambridge Handbook**. Make sure you attach the correct bar-coded label to the front of each packet of scripts.

Sending scripts

You must send exam scripts to us as soon as possible after the exam has finished, preferably on the same day. If we do not receive returned scripts from you within this timeframe, it can cause delays in marking and grading, and impact results being released on time. Keep scripts in your secure store while you are waiting to send them – do not read or make copies of them. For guidance on returning your scripts visit www.cambridgeinternational.org/scriptreturn

6. Results and certificates



This is the final phase of the Cambridge Exams Cycle when your candidates receive their results. We issue certificates after the deadline for enquiries about results has passed. This makes sure all centres have the time to raise a query about their provisional results.

Understanding and preparing for results

We release results on Direct, followed by results despatch through the post. The statement of results shows the subjects candidates were entered for and the grades we have awarded. We send printed statements of results to centres outside the UK in the results despatch.

6. Results and certificates continued

- Check with your IT department that all the systems you need will be available on and around results days. Check that you can access Direct and the Candidate Results Service.
- Book a room for distributing results.
- Arrange for other members of staff to help you distribute the results if necessary.

Make sure your candidates know:

- what time to arrive and where to go to get their results
- what to bring with them (for example, you will need private candidates to bring some photo ID)
- what to do if they need someone else to collect their results
- about any alternative methods for receiving their results.

Results for group awards

You need to be aware of the grading system for group awards to handle any queries from your candidates when they see their statements of results. See the relevant sections of the Cambridge Guide to Making Entries for more information.

Candidate access to results

We have a service for candidates who want to access their results directly. You can control which candidates have access to this service through Direct. Find out more at www.cambridgeinternational.org/results

Enquiries about results

If you would like to query the result we have awarded to a particular candidate or group of candidates, we offer a number of enquiries about results services. We charge a fee for each enquiry. You can submit enquiries about results through Direct.

For more information, read our enquiries about results guides which are available at www.cambridgeinternational.org/ear

Certificates

Certificates confirm candidates' results as final. We send you certificates up to eight weeks after provisional results are released. This is to allow time for us to resolve any enquiries about results.



UK centres need to download their statements of results from Direct.

Online tools for Cambridge exams officers

We have a number of online exam administration tools to help you carry out many of your tasks.

Direct

Direct is the key online tool for all Cambridge exams officers. You use it to:

- create centre-specific timetables
- securely submit and amend your entries
- download statements of entry and a wide range of administrative and support materials
- submit your internally assessed marks and forecast grades
- download results
- control access to the Candidate Results Service
- submit enquiries about results.

We email you login details when your centre registers with us. Keep these details secure. If you forget your password, email info@cambridgeinternational.org



School Support Hub

This valuable resource contains past papers, mark schemes, examiner reports and schemes of work for many qualifications. We email login details to the nominated School Support coordinator in each centre.

If you are a School Support coordinator you will be responsible for administering the website, including creating login details for the teachers in your centre. To access the site, go to www.cambridgeinternational.org/support

Cambridge Primary and Cambridge Lower Secondary support sites


If your centre offers either the Cambridge Primary or Cambridge Lower Secondary programmes we will give you access to the relevant password-protected websites.

These websites contain a range of materials to help teachers plan and deliver the programmes, including curriculum frameworks, schemes of work, past question papers and recommended published resources.

To access the sites, go to https://primary.cambridgeinternational.org or https://lowersecondary.cambridgeinternational.org

Overview of the key dates and activities for each exam series

To help you familiarise yourself with what happens during each exam series we have produced a sample overview of the key dates and activities for a typical exam series, on the next page.



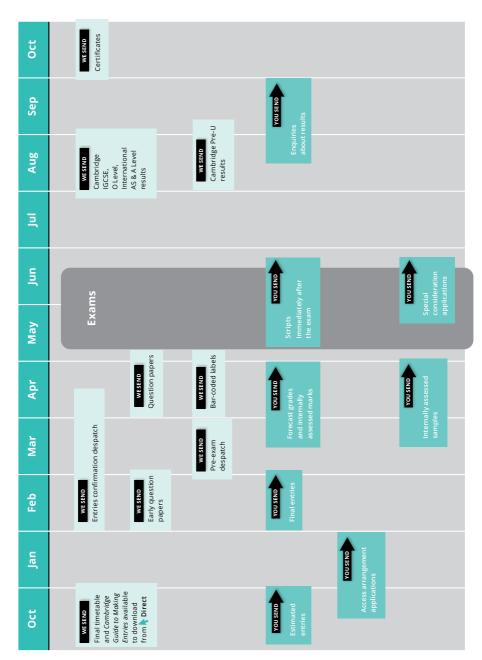
Monthly calendars and key date cards

Our Key Dates cards summarise the important deadlines for each exam series.

Monthly calendars showing all your key dates and activities are also available from our website at www.cambridgeinternational.org/preparation

It is a good idea to save these dates in your diary or print and display them for easy reference.

Sample timeline of key activities for a June exam series



For more detailed information about key activities, refer to the Monthly calendars for each exam series.

Key resources and support from Cambridge International

This section is all about the documents you need to guide you through the Cambridge Exams Cycle and the support available to you.

Cambridge Handbook

The Cambridge Handbook is only available in digital format. We do not send out printed copies.

Sections 4 and 5 and the Key Times and Full Centre
Supervision sections of the handbook must be printed out
and placed in your exam room(s). There are print ready files of these sections
on our website: www.cambridgeinternational.org/examsofficersguide

This handbook contains the regulations that centres have to follow when conducting Cambridge exams. It forms the legal contract between us and the centre.

The handbook also details the administrative processes you need to follow and the deadlines you need to meet for each exam series. It is a key document for exams officers.

We update the handbook every year and you will access it from our website: www.cambridgeinternational.org/examsofficersguide

Cambridge final timetable

The final timetable lists the date, session and duration of each Cambridge IGCSE™, O Level, International AS & A Level and Pre-U exam in date and subject order. It also shows the range of dates for practical exams and speaking tests. You can access a copy through ▶ Direct and at www.cambridgeinternational.org/timetables

You need to know your centre's administrative zone to download the correct timetable. To find out your centre's administrative zone, go to www.cambridgeinternational.org/timetablingexams, click on 'Administrative zone', select your country and click 'Get Administrative Zone'.

Cambridge Guide to Making Entries

This booklet contains all the information you need to make your entries for each exam series. Download a copy from the 'Support Materials' section of Direct. See pages 20–21 for help using the guide.



SCAMERIDGE

Combridge Handbook 2024

Cambridge Exams Officer eNewsletter

We send you the Exams Officer eNews at the beginning of each month. It is essential reading for exams officers, and includes:

- reminders about key dates and activities for that month
- important alerts
- guidance on key processes
- updates on new services.

You should automatically receive the eNewsletter. If you do not, please email us at info@cambridgeinternational.org and we will add you to our distribution list. Let us know if you change your email address or there is a change of exams officer.



'Exam administration' section of the Cambridge website

Visit the 'Exam administration' section of our website to:



- download key resources including timetables, the Cambridge Handbook and the latest eNewsletter
- find your centre's administrative zone and Key Times
- view our online tutorials to help you through specific processes like making online entries and storing confidential materials
- download our key dates documents.

To access the website go to www.cambridgeinternational.org/exam-administration

The 'Help' section of our website

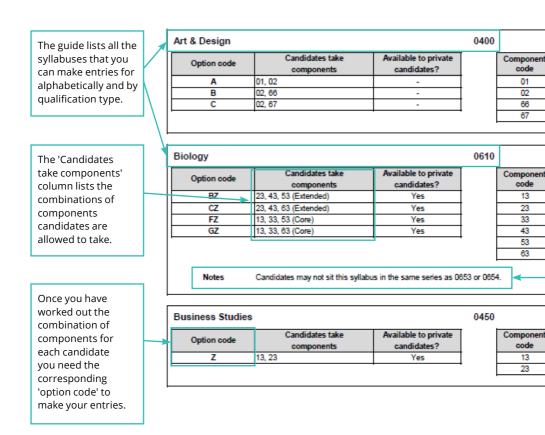
An online bank of answers to frequently asked questions about Cambridge exams and services. If you have a question about administering our exams, just go to www.cambridgeinternational.org/help

Customer Services

Our team of experienced staff are dedicated to providing quick, clear and accurate responses to any query you have. Email us at info@cambridgeinternational.org

Cambridge Guide to Making Entries

The Cambridge Guide to Making Entries contains all the information you need to make entries. Each entry is made up of two pieces of information: a syllabus code and an option code. Below is an example of how this information is displayed in the guide. You can download it from the 'Support Materials' section of Direct.



 Component title	Duration	Weighting		
Coursework Assignment	-	50%		
Externally Set Assignment	8h	50%		
June Coursework Mark (01) Carried Forward		50%		
November Coursework Mark (01) Carried Forward	-	50%		

١,			
	Component title	Duration	Weighting
Г	Multiple Choice (Core) 13	45m	30%
	Multiple Choice (Extended) 23	45m	30%
Г	Theory (Core) 33	1h15m	50%
П	Theory (Extended) 43	1h15m	50%
	Practical Test 53	1h15m	20%
	Alternative to Practical 63	1h	20%

The 'Component title' and 'Component code' columns list all the components (individual assessments) in the syllabus. You need to find out from teaching staff at your school which components they want their candidates to take.

Any restrictions relating to the syllabus will be listed under 'Notes'.

Component title	Duration	Weighting
Short Answer & Data Response 13	1h30m	50%
Case Study 23	1h30m	50%

Online training

The better prepared you are for an exam series, the easier it will be to manage. As part of your role, we recommend you take part in the exams officer training we offer, so that you keep up to date with all our regulations.

All our online exams officer training is free to access and available via our Online Learning Area: www.cambridgeinternational.org/learning. You can create and manage your profile on the Online Learning Area yourself. When creating your account, please add your centre number to your profile so you can track your progress. All our training has a certificate of participation which you can download after attending our webinars or completing our training course.

Exams officer webinars

We run regular webinars throughout the year for new and experienced exams officers to attend. The webinars are designed to give up-to-date series-specific overviews of our regulations and processes, and give you the chance to ask questions throughout the webinars. All webinars are free to attend and you can register through our Professional Development Calendar: www.cambridgeinternational.org/eo-training

Webinar topics include:

- Exams officer update webinars
- Welcome to being a Cambridge exams officer (for new exams officers)
- How to make entries for each series
- How to run exams for each series
- How to run Cambridge Checkpoint test series for each series
- How to prepare for results release for each series

Self-study course

'Getting to know the Cambridge Exams Cycle' is our free-to-access online course. It allows experienced exams officers to refresh their skills and new exams officers to get an overall

Entire to device the second of the second of



understanding of the exams cycle. The course is broken down into small modules and, to pass the course, exams officers must complete the mini-quizzes and consolidation quiz.

The course is available to complete at any time on the Online Learning Area. To access the course, login to the Online Learning Area and search for 'Getting to know the Cambridge Exams Cycle'. Enrolment information is detailed on the front page of the course.

A-Z of terms

A

Access arrangements

A pre-exam arrangement made on behalf of a candidate with particular needs, for example, the use of a scribe, modified papers or extra time.

Administrative zone

An administrative zone is a part of the world where the clocks read similar times. We have six administrative zones and allocate every centre to one depending on their country and location. We publish a different version of the timetable and Cambridge Guide to Making Entries for each administrative zone for each series.

Using Key Times and administrative zones together helps us make sure countries in similar time zones have their candidates under exam or supervisory conditions at the same time to maintain the security of question paper content. You can check your centre's administrative zone and Key Times at www.cambridgeinternational.org/timetablingexams

C

Cambridge International Education

Cambridge International Education is the name of our awarding body and a part of Cambridge University Press & Assessment, which is a department of the University of Cambridge.

Candidate

A person who has been entered for an assessment.

Candidate Results Service

A service that gives candidates access to their results directly through a secure website. You can control which of your candidates have access to the site and what they can view through the 'Administer Exams' page on Direct.

Centre

A school, institution or organisation approved by and registered with us for the entry of candidates to Cambridge programmes and qualifications, and to carry out related assessments.

Component

A component is part of or a section of the subject exam. An individual syllabus usually has several components. A component is sometimes referred to as a paper.

Coursework

Any component specified in a Cambridge syllabus that is assessed in the centre and is then moderated by Cambridge International Education.

A-Z of terms continued

D

Direct

The key online tool for all Cambridge exams officers. Exams officers should use Direct to securely submit and amend entries and to carry out administrative tasks throughout the exam series.

Е

Enquiries about results

Services available to centres after the release of provisional results if they want to have a candidate's script reviewed or their candidates' coursework re-moderated.

Entries

The candidates you have entered for a Cambridge qualification in a particular exam series.

Estimated entries

An approximation of the number of candidates a centre will enter for assessments.

Exams officer

The person appointed by the Head of Centre to act on behalf of the centre, with specific responsibility for administering Cambridge exams. The Head of Centre may also be the exams officer.

F

Forecast grade

The grade a teacher expects a candidate to achieve for a syllabus.

Full Centre Supervision

A specific type of supervision for exam candidates. If candidates are not in their exam at the Key Time they must be under Full Centre Supervision. This means that they must be supervised by teachers or invigilators. They cannot have access to any form of external communication, for example, a mobile phone or the internet. For further details see section 4 of the Cambridge Handbook.

G

Group award

An award given to a candidate who has studied and passed assessments from a specified number of subject groups. Examples are Cambridge ICE, a group award for Cambridge IGCSE, and the Cambridge AICE Diploma, a group award for Cambridge International A Level.

Internally assessed mark

A mark awarded by the centre for an internally assessed coursework or speaking test component.

Invigilator

A suitably qualified person, sometimes referred to as a supervisor, who is appointed by the Head of Centre to be responsible for the proper conduct of a particular exam in line with Cambridge regulations. Invigilators work closely with and often report to the exams officer.

K

Key Time

A time, defined by the location and country of a centre, specified by Cambridge, when all candidates taking timetabled exams must either be in an exam or under Full Centre Supervision. The Key Time will always be expressed as GMT/UTC. You can find your Key Times at www.cambridgeinternational.org/keytime

М

Malpractice

An action by a candidate or centre that breaks Cambridge regulations and potentially threatens the integrity of Cambridge exams.

Moderation

The process to bring the marking of an internally assessed component to an agreed standard in all participating Cambridge centres.

P

Private candidate

A candidate taking Cambridge exams who is not a registered student with your centre.

A-Z of terms continued

S

School Support coordinator

The designated person who is responsible for creating and maintaining access to the School Support Hub for staff in their centre. They are also responsible for authorising Cambridge training bookings for teachers at their centre.

Scripts

A candidate's response to a whole question paper or component.

Series

A group of exams in the same range, for example, Cambridge IGCSE and Cambridge International A Level, with the same closing date for entries and timetable period. A series is identified by a month and year, for example June 2024.

Session

A period in a day in which an exam takes place, which is either in the morning, afternoon or evening. The evening session only applies to centres in administrative zones 4 and 5.

Special consideration

A post-exam adjustment made to a candidate's mark, by Cambridge, to make allowances for any adverse circumstances, for example illness, bereavement or temporary injury.

Statement of entry

A document showing a candidate's details and the entry options the candidate has been entered for.

Statement of results

A document produced for each candidate giving details of all the syllabuses they have entered and the syllabus grades they have been awarded.

Syllabus

A complete description of the content, assessment arrangements and performance requirements for a qualification. A course leading to an award or certificate is based on a subject syllabus.

